

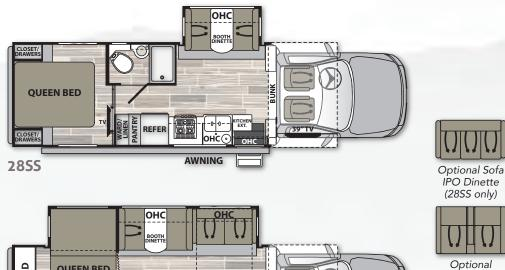
DIFFERENT BY DESIGN

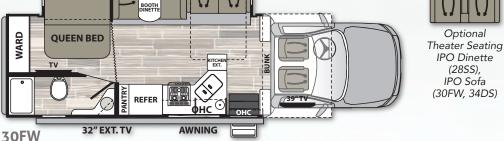


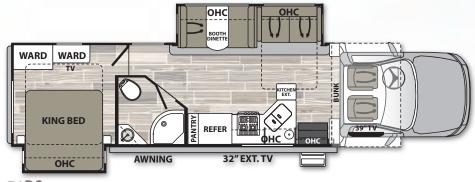
# 5 SErisata

# **ISATA 5 SERIES**

In the Isata 5 Series driver's seat, you'll enjoy the confidence that comes with the control, comfort, and stability of the Ram 5500. Meanwhile, everywhere you look you'll see the extra touches - including cut and buffed paint, RV-friendly features, and ambient lighting. So wherever your journeys take you - along the busy highway or up the mountain pass, (or even on the "roads less traveled" with the optional 4x4 chassis), the Isata 5 Series will provide freedom and comfort like nothing else on the road.







#### **34DS**

## STANDARD FEATURES & OPTIONS

#### CHASSIS

- Ram<sup>®</sup> 5500 SLT Chassis
- Cummins<sup>®</sup> 6.7L 16 Turbo Diesel Engine (360hp/800 ft.-lbs. of Torque)
- AISIN<sup>®</sup> HD 6-Speed Automatic Transmission
- 52-Gallon Fuel Tank
- 9-Gallon Diesel Exhaust Fluid Tank
- Trailer Hitch (10,000 Tow lbs.) with 7-Way Round Tow Connection
- Weigh Safe Trailer Hitch Receiver
- Active Brake Assist
- Adaptive Cruise Control
- Ram<sup>®</sup> OEM Trailer Brake Control
- Cummins<sup>®</sup> Smart Exhaust Brake System
- Ram<sup>®</sup> ESC Suspension and Stability Package
- Momentary Battery Booster Switch for **Connecting Chassis and House Batteries**
- Tire Pressuring Monitoring System
- Dual 12V Chassis Batteries
- Dual 220-Amp Alternators (440 Total Amps) ■ 4-Wheel ABS
- B-20 Bio Diesel Capability
- Ram<sup>®</sup> 50KSI Chassis Construction
- Engine Block Heater
- Aluminum Running Boards
- Front and Rear Tires: 225/70R19.5G (All Position Front And Rear Traction)
- Single Front Wheels: Aluminum (19.5" x 6.0") \*Outside Rims are Polished
- Dual Rear Wheels: Aluminum (19.5" x 6.0") \*Outside Rims are Polished
- 4.88 Rear Axle Ratio
- Daytime Running Lights
- Leatherette Reclining Driver and Passenger Seats with Armrest
- Power Driver Seat

IPO Dinette

(28SS), IPO Sofa

12V and USB Accessory Ports

#### FULL BODY PAINT PACKAGES With Front-End Diamond Shield



Cabernet

**Cosmic Blue** 

- EXTERIOR

Storage Doors with Paddle Latches

Ouad-View Camera System (Right Side, Left Side,

■ Temperature/Compass Gauge with Traveler/

■ 8.4" Touch Screen Dash Radio with U-Connect<sup>®</sup>,

Hands-Free Voice Command with Bluetooth<sup>®</sup>.

Sirius/XM<sup>®</sup> Radio-Ready, Media Hub (SD, USB,

AUX), Apple CarPlay<sup>®</sup>, Android Auto<sup>®</sup>,

Power and Heated Exterior Mirrors with

2" Aluminum-Framed, Laminated Sidewalls

■ Fiberglass Front Cap, and Front Wing Panels

Automatic, 4-Point Hydraulic Leveling Jacks

Seamless Rotocast Storage Compartments

Side-Hinged, Locking Aluminum Exterior

Courtesy Lamps and Turn Signals

with Dow Blue Foam Insulation

Aluminum-Framed Roof Trusses

Dark-Tinted, Frameless Windows

Crowned, One-Piece Fiberglass Roof Foil-Lined Ductwork Throughout

Hitch, and Rear Horizon Views)

Mini-Trip Computer

and Six (6) Speakers

Adjustable Steering Column

Power Windows and Locks

3-Point Seat Belts

Drink Holders

Front Safety Airbags

CONSTRUCTION

Gel-Coat Fiberglass Walls

Aluminum-Framed Floor

Fiberglass Rear Bumper

with Bluetooth

with LED Lighting

Electric Slide System

Custom Full Body Paint Package Premium Cut and Buffed Paint Finish

- Front-End Diamond Shield<sup>®</sup> Paint Protection Slideout Toppers
- Dual-Pitch, Armless Patio Awning with LED Lighting and Motion-Activated Retraction
- LED Patio Light
- Power Entry Steps
- Entry Door with Rotary Latch: Dark-Tinted. Frameless Window; and Integrated Shade
- Keyless Entry Touch Pad at Entry Door
- Lighted Acrylic Entry Grab Handle
- Exterior Wall-Mounted Entertainment Center
- with 32" LED Smart TV (N/A 28SS)
- Exterior TV Mount (28SS Only)
- Front and Rear LED Clearance and Marker Lighting
- Rear LED Docking Lights
- INTERIOR
- Front Cab-Over Bunk Area with Mattress (50" x 80")
- Premium Vinyl Flooring Throughout Deluxe Carpet with Pad in Living Area
- Slide Room(s) Soft-Touch Padded Vinyl Ceiling
- LED Recessed Ceiling Lights
- Sprung, Residential Style Dinette Seats with Lift Up Storage
- Tri-Fold Sofa (30FW, 34DS)
- Coordinating Window Treatments
- Blackout Roller Shades
- Hardwood Shaker-Style Cabinetry
- Full Extension, Soft-Closing Drawer Guides (where applicable)
- Hidden Hinges
- 39" LED Smart TV (Living Area)
- Sound Bar (Living Area)
- Entry with Non-Skid Rubber Steps and Risers
- Privacy Curtain for Cab-Over Bunk
- Thermal, Reflective Front Privacy Shades

- USB Charging Ports
- **KITCHEN** ■ Gas Range with Glass Cover
- Convection Microwave Oven
- 16 cu. ft. Residential Refrigerator with Ice Maker (Double-Door and Stainless Steel) (N/A 28SS)
- 9 cu. ft. Refrigerator with Ice Maker (28SS Only)
- Solid Surface Countertops
- Stainless Steel Double-Bowl Sink with Covers Residential Stainless Steel Spring Gooseneck
- Faucet
- Pantry (Floor Plan Specific)
- Under-Cabinet Lighting
- Kitchen Trash Can
- MaxxAir<sup>®</sup> Power Vent with Built-In Rain Cover
- **BEDROOM OR BUNK AREA**
- King Bed (70" x 75") with Gel-Infused Memory Foam Mattress (34DS)
- Oueen Bed (60" x 75") with Gel-Infused Memory Foam Mattress (30FW, 28SS)
- Deluxe Padded Headboard (Floor Plan Specific)
- Designer Bedding Package
- 32″ I FD Smart TV
- Cedar-Lined Wardrobe
- LED Reading Lights
- USB Charging Ports
- **BATHROOM**
- ABS Shower
- Shower Skylight
- Oxygenics Body Spa® RV Shower Head
- Stainless Steel Sink with Residential Faucet
- Porcelain Electronic-Flush Macerator Toilet (N/A - 30FW)
- Porcelain Foot-Flush Toilet (30FW)

- MaxxAir<sup>®</sup> Power Vent with Built-In Rain Cover
- UTILITIES Battery Disconnect
- Dual 12V Group 27 AGM Deep-Cvcle. Maintenance-Free Batteries
- Firefly Multiplex<sup>®</sup> Wiring with Touch Screen Command Center, Switch Panels, and Bluetooth<sup>®</sup> Smart Phone App Control ■ 50-Amp Service
- 2.800W Pure Sine Wave Inverter/Charger (3,900 Peak Watts)
- 8kW Onan<sup>®</sup> Diesel Generator with Auto Transfer Switch (Mounted on Isolator Pads)
- Automatic Generator Start
- Dual Ducted, Low-Profile 15,000-BTU Air Conditioners with Heat Pump
- 42,000-BTU LP Furnace with **Electronic Ignition**
- 60.000-BTU Truma<sup>®</sup> Aqua Go Comfort<sup>™</sup> **On-Demand Water Heater (LP)**
- 20.3-Gallon LP Tank (WC)
- LP Ouick Connect
- Water Filtration System
- Exterior Shower in Service Bay
- Exterior GFCI Receptacle
- Winegard<sup>®</sup> ConnecT 2.0<sup>™</sup> Dome Antenna (WiFi Extender, 4G LTE, Omnidirectional HD OTA, FM, SIM Card Port)
- 4x4 HDMI Matrix
- Cable TV/Satellite Hookup in Service Bay Black Tank Flush
- Furnace-Heated Utility Compartment
- Enclosed and Furnace-Heated Holding Tanks
- Upgraded 12V On-Demand Water Pump (4 gallons per minute)
- Carbon-Monoxide, LP, and Smoke Detectors Fire Extinguisher

#### **OPTIONS**

- Factory 4-Wheel Drive
- Solar Panels Two 100 Watt with 30 Amp Controller
- Rear "DYNAMAX" Rock Guard
- 2-Stage Front Air Suspension (Self-Leveling)
- 9 cu ft. 2-Way Refrigerator with Ice Maker in place of Standard Refrigerator (30FW, 34DS)
- Dual, Power Reclining Theater Seats in place of Dinette (28SS Only)
- Dual, Power Reclining Theater Seats in place of Sofa (30FW, 34DS)
- Winegard<sup>®</sup> In-Motion T4 Satellite (Dish<sup>®</sup> SD-HD. DirecTV<sup>®</sup> SD. BellTV<sup>®</sup> SD-HD)
- Tri-fold Sofa with Pedestal Table in place of Dinette (28SS Only)
- Innomax Adjustable Comfort, Digital Smart Bed (28SS Only)
- Low-Temp Lithium (200aH) in place of AGM Batteries
- Xplorer Package includes Dual-Pane, Dark-Tinted Frameless Windows; Insulated Cab Curtain; Four Lithium House Batteries; 800W Solar Package: and Insulated Utility Bay with Secondary Tank Heater and Temperature Sensor (N/A 34DS)

Dimensions:	2855	30FW	34DS
GVWR	19,500 lbs.	19,500 lbs.	19,500 lbs.
GCWR	37,500 lbs.	37,500 lbs.	37,500 lbs.
GAWR – Front	7,250 lbs.	7,250 lbs.	7,250 lbs.
GAWR – Front (4x4)	7,250 lbs.	7,250 lbs.	7,250 lbs.
GAWR – Rear	13,500 lbs.	13,500 lbs.	13,500 lbs.
UVW*	16,203 lbs.	16,856 lbs.	17,763 lbs.
Overall Length	31' 2"	32' 1"	35' 11"
Exterior Width	96"	96"	96"
Wheelbase	217"	237.5"	264.5"
Overall Exterior Height (w/15,000 BTU Roof A/C)	12' 4"	12' 4"	12' 4"
Interior Height	82"	82″	82"
Fuel Capacity	52 Gal.	52 Gal.	52 Gal.
Water Capacities (Gal.) Fresh/Gray/Black	78/45/45	78/45/45	78/45/45
LPG Capacity (WC)	20.3 Gal./86 lb.	20.3 Gal./86 lb.	20.3 Gal./86 lb.
Awning Length	16'	16'	16'

\* UVW is an estimate only based on standard equipment.

All information contained in this brochure is believed to be accurate at the time of publication. Please refer to our website for the most current product information



Granite



Magnetic



### **OPTIONAL XPLORER PACKAGE (N/A 34DS)**

- Four Lithium Batteries 400 AH with built-in heaters to maximize off-grid efficiency
- Enhanced Solar Power 800 Watts with MPPT controller for up to a 30% better charging rate
- Dual-Pane Windows reduce condensation to help maintain interior temperature
- Furnace-Heated Utility Bays with Thermal-Foil Insulation enhance heat retention.
- Secondary 12V Tank Heater in Utility Bay thermostaticallycontrolled; provides auxiliary/back-up heat
- Temperature Sensor in Utility Bay displays on interior multiplex panel
- Enhanced Insulation in Walls, Floor, and Roof more easily maintains optimal interior temperature
- Insulated Cab Curtain closes off the cab area in colder climates to minimize heat loss

Pair this with the already available 4X4 option and you have the ultimate Off-Road, Off-Grid, Any-Season Motorhome.



DIFFERENT BY DESIGN 2745 Northland Dr. = Elkhart IN 46514 888-295-7859 = www.dynamaxcorp.com

GVWR (Gross Vehicle Weight Rating) - is the maximum permissible weight of the unit when fully loaded. It includes all weights, inclusive of all fluids, occupants, cargo, optional equipment and accessories. For safety and product performance do NOT exceed the GVWR. GCURP (Gross Combined Weight Rating) - is the maximum permissible loaded weight of your motor home and any towed trailer or towed vehicle. Actual GCUR of this vehicle may be limited by the sum of the GVWR and the installed hitch receiver maximum capacity rating; see hitch rating label for detail.

GAWR (Gross Axle Weight Rating) - is the maximum permissible weight, including cargo, fluids, optional equipment and accessories that can be safely supported by each axle.

UVW (Unloaded Vehicle Weight)\* - is the typical weight of the unit as manufactured at the factory. It includes all weight at the unit's axle(s), including full fuet, all fluids and LP Gas. The UVW does not include cargo, fresh potable water, additional optional equipment or dealer installed accessories.

\*Estimated Average based on standard build optional equipment.

CCC (Cargo Carrying Capacity)<sup>\*\*</sup> - is the amount of weight available for fresh potable water, cargo, passengers, additional equipment and accessories. CCC is equal to GVWR minus UVW. Available CCC should accommodate fresh potable water (8.3 lbs per gallon). Before filling the fresh water tank, empty the black and gray tanks to provide for more cargo capacity. \*\*Estimated average based on standard build optional equipment.

Each Forest River RV is weighed at the manufacturing facility prior to shipping. A label identifying the unloaded vehicle weight of the actual unit and the cargo carrying capacity is applied to every Forest River RV prior to leaving our facilities.

The load capacity of your unit is designated by weight, not by volume, so your cannot necessarily use all available space when loading your unit. Actual towing capacity is dependent upon your particular loading and towing circumstances, which includes the GVWR, GAWR and GCWR as well as adequate trailer brakes. Please refer to the Operator's Manual of your vehicle for further towing information.

All information contained in this brochure is believed to be accurate at the time of publication. However, during the model year, it may be necessary to make revisions and Forest River, Inc., reserves the right to make all such changes without notice, including prices, colors, materials, equipment and specifications as well as the addition of new models and the discontinuance


of models shown in this brochure. Therefore, please consult with your Forest River dealer and confirm the existence of any materials, design or specifications that are material to your purchase decision. ©2020 Dynamax, a Division of Forest River, Inc., a Bertshire Hathaway company. All Rights Reserved. 10/20

#### DÉCOR SELECTIONS













#### PRE-DELIVERY INSPECTION FACILITY

20,000 square feet of quality assurance. The bare essentials for a premium product. This state-of-the-art facility gives immediate daily feedback to production for quality assurance in every unit built.



