

What's New Summary - Zephyr

WHAT'S NEW

- 45 FZ Floorplan
- 2 New Floor Tiles (Gemstone and Gunmetal)
- Generation 11 Paint Schemes
- Two 50th Anniversary Exterior
 Paint Color Packages
- 50th Anniversary Decal
- · Tile in Slide-outs Standard
- · Updated Elevated Floor Design

- Updated Security System
- Updated Furniture Styling
- Updated Dinette Computer Workstation Option
- New 14.5' Lippert™ On-The-Go™ Ladder
- New Matte Black Faucets and Bath Hardware
- · Ability to Use Front Air Conditioner While Driving
- Updated Radiator Grill

- Two New Fabric Suites & Ultraleather Color Combinations (Haiku Interior with Tatami Mat Ultraleather & Jewel of the Nile with Rice Paper Ultraleather)
- · Bonded, Dual-Pane Picture Windows
- Rear Gross Axle Weight Rating Now 21,000 Pounds
- Tag Gross Axle Weight Rating Now 13,000 Pounds

NO LONGER AVAILABLE

- 45 PZ Floorplan
- Generation 9 Paint Schemes
- Vicinity White and Ambassador

- Global Gray Floor Tiles
- · Luster Sheen Cabinetry Finish
- · Mobileye® Collision Avoidance System
- Two Fabric Suites & Ultraleather Color Combinations (Shore Club II with Pro Parfait Ultraleather & Night Fort with Tottori Udon Ultraleather)

Premium Paint System

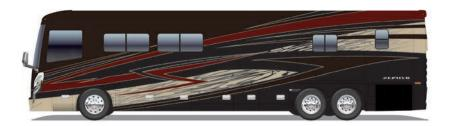





Our eight-step, full-body paint system features premium grade paints sealed with four layers of clear coat with ultraviolet protection. An additional layer of high-performance film protects the front of the coach and select areas.


Images shown are representations of paint layouts only and do not reflect all exterior features or options. Colors shown may slightly differ from colors on actual product.





G10 RUSTIC CANYON







G10 FROSTED GRANITE



G10 MOONSTONE




G10 WATERFALL




G10 CINDERWOOD G10 FIRE OPAL




50TH ANNIVERSARY



LIGHT




DARK



G11 LASER RED






G11 IRON SLATE





G11 COASTAL COBALT







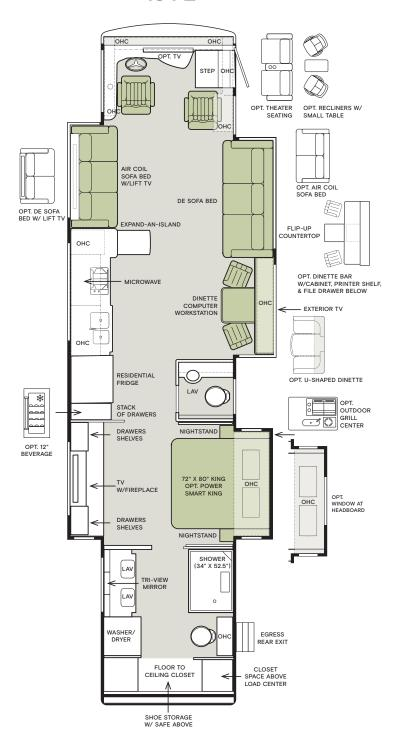
The design of every Zephyr floor plan must meet four essential criteria: Maximum space, Optimal organization, Relaxation plus, and Elegant atmosphere. Tiffin's MORE Plans offer your family the most comfortable layout for life on the road.

If optional furniture combinations are selected, window locations may vary from diagram shown.

All options may not be available in every model. Because of progressive improvements and specifications, standard and optional equipment are subject to change without notice or obligation.

For a complete and up-to-date list of available options and specifications, visit tiffinmotorhomes.com.

45 FZ



Interior Décor

Make your experience on the road all your own. Express yourself by choosing the interior appointments such as cabinet finishes, flooring, and décor ensembles for every part of your motorhome. In the 2023 Zephyr, you'll be able to travel in style no matter where you go.



With high-performance functionality and ultimate comfort intertwined, Ultrafabrics® helps to create uniquely sensorial and colorful surroundings.

NO LONGER AVAILABLE

Night Fort II

· Shore Club II

Colors of interior decor options shown may vary from colors on actual product.

HAIKU NEW



WINDOW TREATMENT



ULTRALEATHER®



BACKSPLASH



COUNTERTOP



LIVING ROOM



MASTER SUITE

JEWEL OF THE NILE

NEW



WINDOW TREATMENT



ULTRALEATHER®



BACKSPLASH



COUNTERTOP



LIVING ROOM



MASTER SUITE



Gold Heat® heated tile floors are available on all floor plans. Nothing delivers warmth and comfort in a coach like electric radiant floors.

FLOORING





GEMSTONE

NEW

GUNMETAL

NEW

CABINETS











SHADOW

PURE LINEN

CHERRY

ONEY NATURAL GLAZED CANYON CHERRY

GLAZED CHERRY





Reflecting over four decades of innovation, Tiffin's exclusive, custom-built PowerGlide Chassis demonstrates our ongoing commitment to delivering a motorhome experience that's precisely engineered for durability, reliability, performance, and control wherever your journey takes you.

MULTIPLEX WIRING WITH DIAGNOSTICS

The PowerGlide's multiplexed electrical system, with auto-reset fuses and relays, uses less wiring and increases reliability, efficiency, and flexibility.

DYNAMOMETER TESTING

Our dynamometer testing simulates full power road testing, enabling us to better assess engine performance, cooling system function, and instrumentation.

POWERGLIDE CHASSIS WARRANTY

The PowerGlide carries a
Tiffin-backed limited warranty
for three years or 50,000
miles against defects in
materials and workmanship.

HUCK-BOLTED CONSTRUCTION

Huck Bolts are precision engineered two-piece fasteners. Huck Bolts are vibration resistant and provide direct metal to metal contact when installed.

opoonioano, roataroo, and optionio	
WEIGHTS AND MEASURES	45 FZ
DIMENSIONS	<u>'</u>
Overall Length (approx.) 1	45'
Overall Width ¹	101"
Overall Height	13' 4"
Minimum Garage Height	14'
Interior Height	83"
Interior Width	96"
Square Footage (approx.) ²	440
Basement Storage (cubic feet, approx.)	237
Wheel Base ³	316"
WEIGHT LIMITS	
GAWR-Front (pounds)	20,000
GAWR-Rear (pounds)	21,000
GAWR-Tag Axle (pounds)	13,000
GVWR (pounds)	54,000
Maximum Trailer Weight (pounds) ⁴	20,000
Hitch Rating (pounds)	20,000
GCWR (pounds)	74,000
CAPACITIES	
Fuel Tank (gallons)	150
DEF Tank (gallons) ⁵	15
Fresh Water (gallons)	100
Grey Water (gallons)	100
Black Water (gallons)	55

- Square footage was calculated with the slide-outs fully extended.
- Measurement is taken from the center of the steer axle to the centerline between the drive and tag axle.
- ⁴ Maximum trailer weight is dependent on the loading and towing variables which include the GVWR, GAWR, and GCWR, as well as adequate trailer brakes.
- Diesel Exhaust Fluid (DEF) is the active component used in Selective Catalytic Reduction (SCR) engines to reduce nitrogen oxide emissions by 90% to meet EPA standards.

CHASSIS AND DRIVETRAIN

- · PowerGlide® Rear Engine Diesel Chassis
- . Two-wheel Drive
- · Cummins® X15 605 HP Diesel Engine with 1,950 lb-ft Torque
- 420-Amp Alternator ² NEW
- · Allison® 4000 MH 6-speed Automatic Transmission with Lock-up Torque Converter
- · Aluminum Wheels
- Front 365/70R 22.5 XZA Tires
- Rear 315/80R 22.5 Tires

- (3) 12-Volt Flooded Lead-Acid Chassis Batteries
- Combination Valid™ Air Leveling System with Hydraulic Leveling Jacks
- ZF Independent Front Suspension
- · Reyco® Granning® Air Ride Rear Suspension
- · Custom Tuned Koni Shock Absorbers
- · Side-mounted Radiator
- Steerable Tag Axle
- · Front and Rear Disc Brakes
- . Full Air Brake System with Automatic Slack Adjusters
- Peak horsepower achieved at 1,800 RPM. Peak torque achieved at 1,150 RPM.
- Upgraded from 280-Amp alternator to support the use of the front air conditioner while driving.
- ³ Two-stage compression brake is no longer available

- · Tag Axle Disc Brakes
- Three-stage Compression Brake ³ NEW
- · Manual Parking Brake
- · Air Force One Tow Vehicle Brake System
- · Dual Fuel Fill Capable
- · Tire Pressure Monitoring
- Adaptive Cruise Control
- · Automatic Traction Control
- Collision Mitigation with Forward Warning and Active Braking
- · Electronic Stability Control

ELECTRICAL

- All-Electric Coach ¹
- · Spyder Controls Multiplex System Featuring App Compatibility
- 12.5-Kilowatt Onan® Quiet Diesel Generator
- Powered Generator Slide Tray
- (1) 3,000-Watt and (1) 2,000-Watt NEW Pure Wave Inverter, both with Auto-Gen Start and Interior Remote Control ²
- (3) 15,000-BTU Low Profile Air Conditioners with Heat Pumps and Condensation Drains
- Extraordinaire™ Air Conditioning System

- Aqua-Hot® 600D Heat Exchanger ³
- 50-Amp Shore Power with Powered Retract Reel
- In-motion Satellite Dish ⁴
- · Prewiring for Winegard® Trav'ler™ Satellite
- Prep for Solar Panels 5
- · Auxiliary Solar Port
- Energy Management System
- HD Over-the-air Antenna 6
- Park Cable and Ground Satellite Hook-up
- Blu-ray™ Player

- · Satellite Receiver
- 12-Volt Breaker Panel
- 12-Volt Disconnect Switch
- · Rotary Disconnect Switches for House Batteries, Chassis Batteries, and Inverter
- · Ground Fault Circuit Interrupter (GFCI) Outlets at Galley, Lavatories, and Sewer Bay
- 110-Volt Exterior Receptacle
- · Surge Guard® Transfer Switch
- · USB Receptacles Throughout Coach

	45 FZ
(6) 6-Volt Extended Cycle AGM Batteries	S
(3) 12-Volt Lithium Batteries	0
	D
(3) 200-Watt Solar Panels with (1) 30-Amp Controller	0
(6) 200-Watt Solar Panels with (2) 30-Amp Controllers	0
NEW	0
	(3) 12-Volt Lithium Batteries (3) 200-Watt Solar Panels with (1) 30-Amp Controller (6) 200-Watt Solar Panels with (2) 30-Amp Controllers

- 1 Space heating, water heating, and cooking appliances are electrically powered. All-electric coaches still require diesel for the engine. Energy from shore power or a generator is needed to operate all three roof air conditioners.
- ² Automatic generator start capabilities controlled through Spyder Controls Multiplex System.
- 3 Aqua-Hot® heat exchanger provides both heated air and water.
- ⁴ High-definition programming is not available on a domed satellite antenna unless you subscribe to DISH Network®.
- Includes docking ports for aftermarket solar panels.
- 6 Requires subscription
- $^{7}\,\,$ Only available with extended cycle AGM batteries. Not available with lithium batteries.

PLUMBING

- Aqua-Hot® 600D Heat Exchanger ¹
- Aqua View Electronic NEW Showermiser™
- · Water Pump Switch Access from Spyder System and Sewer Bay Board
- · Low-point Water Drain Lines
- · Black Holding Tank Flush System
- · Gravity Water Fill
- · Heated Water and Holding Tank Compartment
- SeeLeveL™ Tank Monitor
- · Centralized Exterior Sewer Bay with Gravity Black and Grev Evacuation Ports
- Exterior Rinse Hose with Shower Head
- Sewer Bay Hand Sanitizer and Paper Towel Holders
- · Fresh Water Hose with Power Retract Reel
- · Sewer Hose Storage

1 Aqua-Hot® heat exchanger provides both heated air and water.

EXTERIOR

- Full-body Paint with (4) Layers of Clear Coat
- · High Performance Protective Film on Front Cap and Select Areas
- (2) Girard® Roof-mounted Powered Patio Awnings with Integrated LED Lighting and Dual Pitch Feature
- · Girard® Powered Door Awning with Integrated LED Lighting
- · Girard® Powered Window Awning Package
- Girard® Slide-out Toppers ¹ NEW
- · Side-swinging Exterior Storage Doors with Gas Shocks
- · Lockable Handles on Compartment Doors
- · Motion-sensor Lights in Cargo Bay

- 120-Volt and 12-Volt Outlets Inside Cargo Bays
- · Charcoal Carpet Cargo Walls
- · Pass-through Basement Storage · Cargo Door Stainless Steel Rocker Trim
- · Basement Freezer
- Bonded, Dual-Pane Picture Windows NEW
- Exterior Patio Light
- · Fog Lights
- · Daytime Running Lights
- Docking Lights
- Exterior Ground Effects Lighting
- · Exterior Lighting under Slide-out
- · Chrome Power Heated Side-View Mirrors with Integrated Cameras
- · Exterior TV with Soundbar

- · Fast Charge USB ports within Exterior TV Compartment
- · Manual Exterior TV Compartment Door
- Deadbolt Front Entrance Lock
- · Lighted Entry Door Grab Handle
- · Automatic Stainless Steel Double Entry Step
- Keyless Entry System for Front Entrance and Component Doors
- · Exterior Spyder System Control Panel
- Mud Flaps
- · Custom Rock Guard
- · Concealed Air Horn
- · Striped Slide-out Endwalls
- · Limited Edition 50th Anniversary Decal

	45 FZ
(1) Powered Storage Compartment Slide-out Tray	S
(2) Powered Storage Compartment Slide-out Trays	0
(O) Powered Storage Compartment Slide-out Trays	0
ectric Grill, Sink, and Single-burner Induction Cooktop ³	D
Telescoping Ladder ⁴ NEW	0
	(2) Powered Storage Compartment Slide-out Trays

- Replaces Topless Toppers.
- ² Trays slide out on both sides of motorhome.
- Option requires at least (1) storage compartment slide-out tray.
- 4 All units will ship with a Lippert™ On-The-Go™ Prepped Receiver installed.

INTERIOR

- · Handcrafted Cabinet Fascias and Doors with Concealed Hinges
- (2) Flat-panel Televisions
- Ouartz Countertops
- Tile Slide-out Floors NEW
- · Handcrafted Slide-out Fascia
- · Soft Touch Vinyl Ceiling

LED Lighting

INTERIOR OPTIONS

- 10" Spyder System Main Monitor and Additional Conveniently Located Control Panels
- · Stacked Washer and Dryer
- · Bathroom Egress Door
- · Gold Heat® Dual Zones Heated Tile Floor
- Carbon Monoxide Detector
- · LPG Leak Detector

- · Smoke Detector
- Fire Extinguisher
- · Powered Solar and Privacy Shades
- · Soft-closing Drawer Slides
- Powered Roof Vents
- · Central Vacuum System with VacPan® Automatic Dustpan
- · Interior Grab Handle at Entry Door

45 F7

INTERIOR OPTIONS		45 FZ
Treated Fabric Suites ²	Haiku NEW	0
	Jewel of the Nile NEW	0
Ultraleathers	Rice Paper ³ NEW	D
	Tatami Mat ⁴ NEW	D
Cabinetry Stain	Glazed Canyon Cherry	0
	Glazed Cherry	0
	Glazed Honey Natural Cherry	0
	Pure Linen	0
	Shadow	0
Floor Tiles ⁵	Gemstone Glazed Porcelain Tile NEW	0
	Gunmetal Glazed Porcelain Tile NEW	0

- Located in living area and bedroom.
- Shore Club II and Night Fort II are no longer available
- Must be paired with Jewel of the Nile Fabric Suite.
- Must be paired with Haiku Fabric Suite.
- Vicinity White and Ambassador Global Gray are no longer available.

DRIVER'S COMPARTMENT

- · Ultraleather Power Driver and Passenger Seats
- · Powered Passenger Seat Footrest
- · Integrated Seat Belts on Driver and Passenger Seats
- · Lumbar Support on Driver and Passenger Seats
- · Cooled and Heated Driver and Passenger Seats
- · Tilt and Telescoping Steering Wheel with Integrated Controls
- · Adjustable Accelerator and Brake Pedals
- Dual Dash Fans
- · USB Dash Receptacles
- · Storage Drawer in Dash
- 12-Volt Dash Receptacle
- · Backlit Dash Switches

- · Contemporary Dash with French-stitched Accents
- Valid™ LCD Instrument Cluster Display with Integrated Leveling Controls
- · Cupholders on Driver and Passenger Side
- Passenger Side Spyder System Control Panel
- Built-in Driver and Passenger Consoles
- · Passenger Side Phone Charging Station
- · Driver and Passenger Map Lights
- · One-piece Panoramic Windshield · Single-motor Intermittent
- Windshield Wipers · Automatic LED Headlights
- Blind Spot Monitoring System
- · Ceiling Mounted Speakers
- JBL® Sound System

- Advanced Monitor System
- Side-view Cameras ²
- 360° View Camera
- · In-dash Navigation System
- Driver's Compartment Overhead Cabinets with Wooden Panel Doors
- · Auxiliary Start Switch
- · Powered Opening Driver Side Window
- · Solid, Non-opening Passenger Side Window
- Powered Solar and Privacy Windshield Shade
- Powered Solar and Privacy Shades on Side Windows
- Solid Surface Step Well with Tile Inserts
- · Powered Step Well Cover
- Storage Compartment Within Entry Steps
- · Recessed Lighting Within Step Well

DRIVER'S COMPARTMENT OPTIONS	45 FZ
Front Overhead TV	0

¹ Includes (2) 10" monitors, (1) 7" passenger monitor, media center, AM & FM Radio, Satellite Radio (subscription required), and RV GPS.

Integrated within side-view mirrors and activated by turn signals.

DINETTE AND LIVING AR	EA OPTIONS	45 FZ
Driver Side Furniture	Ultraleather Air Coil Sofa Bed with Lift TV 1	S
	Ultraleather DE Sofa Bed with Lift TV ²	0
	Ottoman with Internal Storage ³	D
Passenger Side Dinette	Dinette Computer Workstation ⁴ UPDATED	S
	Dinette Bar	0
	Ultraleather U-shaped Dinette	0
Passenger Side Furniture	Ultraleather DE Sofa Bed ²	S
	Ultraleather Air Coil Sofa Bed 1	0
	(2) Ultraleather Recliners	0
	Theater Seating	0

Piece of furniture sleeps two comfortably.

Piece of furniture sleeps one comfortably.

³ Standard unless theater seating option is chosen

⁴ The printer bump-out was removed for more leg room. The keyboard and printer trays have been converted to a drawer and a fixed shelf to maximize storage

KITCHEN

- 22-Cubic Foot Stainless Steel Residential Refrigerator with French Doors and Bottom Freezer
- · Decorative Wooden Refrigerator Panel
- Stainless Steel Convection Microwave with Exterior Venting
- Wolf® Induction Cooktop
- · Single Bowl Silgranit Kitchen Sink with Single Lever Faucet and Pull-down Sprayer
- · Built-in Soap Dispenser
- InSinkErator® Instant Hot Water Faucet
- · Drawer-style Dishwasher
- · Galley Overhead Cabinets with Pull-out Drawers
- · Panoramic Galley Window
- Expand-An-Island
- LED Countertop Lighting
- · Quartz Backsplash
- · Quartz Galley Countertop, Sink, and Cooktop Cover

KITCHEN OPTIONS	45 FZ
12" Beverage Center	0

Refrigerator volume is approximated.

BEDROOM

- Overhead Cabinets
- · Under Bed Storage
- Bedside Windows
- · Bed Comforter with Throw Pillows
- · Strategically Placed, Handcrafted Privacy Door
- LED Reading Lights
- · Nightstand with Quartz Tops
- Mounted Flat-panel TV
- Centralized Entertainment Center ¹
- · Decorative Handcrafted Wood Ceiling Ring

•	Floor-to-ceiling	Closet	Space
	Safe		

Fireplace

BEDROOM OPTIONS		45 FZ
Mattress	Memory Foam King Mattress (72" x 80")	S
	Power Smart King Bed (72" x 80")	0
Bed Slide	Mounted Headboard	S
	Window at head of Bed	0

Houses Blu-ray™ player, satellite receiver, and cable TV hook-up

BATHROOM

- (1) Bathroom and (1) Half-bath 1
- (2) Porcelain Master Bathroom Sinks
- Quartz Lavatory Top
- Solid Surface Shower Walls with Inlaid Tile and Residential Glass Door (34" x 52.5")
- · Teak Folding Shower Seat
- · Shower Head with Detachable Hand-held Shower Wand
- Shower Skylight
- · Shower LED Light with Sliding Cover
- . (1) Electric Gravity Flush Toilet
- and (1) Macerator Toilet
- Towel and Toilet Paper Holders
- · Medicine Cabinet with Triview Vanity Mirror
- Roof Vent Fan
- Base Cabinet

BATHROOM OPTIONS	45 FZ
Pure Linen Master Bath Cabinets ²	0

¹ All half-baths contain a toilet and a quartz countertop with a single porcelain sink.

² Replaces the chosen cabinetry stain used throughout the coach with Pure Linen for the master bathroom.

1

YEAR OR 12,000 MILES LIMITED WARRANTY 5

YEARS OR 50,000 MILES
DELAMINATION
LIMITED WARRANTY

10

YEARS OR 50,000 MILES
CONSTRUCTION
LIMITED WARRANTY

1

YEAR COACH ROADSIDE SERVICE



ONGOING

FOR PARTS & SERVICE CALL 256.356.0261 OR VISIT TIFFINMOTORHOMES.COM

