



AIRSTREAM® Interstate 24GT







About Interstate 24GT


With Mercedes-Benz® power and performance under the hood and Airstream's legendary handmade craftsmanship inside, the Interstate 24GT is built for couples who want a premium travel experience. Hit the road for a multi-week odyssey or head south in style for the winter: the Interstate 24GT was designed to be as versatile as your travel plans. With comfort and dependability at the top of the list, Interstate 24GT delivers all the comforts of home – in abundance.


From the large galley and spacious sleeping quarters to the cleverly appointed on-board bathroom, Interstate 24GT is made for the grand tour that inspired its GT namesake. With belted seating positions for up to seven people and sleeping space for two, you can bring along friends for a day trip or hit the road with a loved one for the road trip of a lifetime. We load up the Interstate 24GT with every available safety and performance feature offered by Mercedes-Benz – and we include them as standard, not upgrade options. With an Interstate 24GT, you're traveling in the very best of safety, performance, interior design, comfort, and efficiency every time you hit the road.

Once you arrive at your destination, conveniences like a full kitchen, an onboard bathroom, charging stations, and two flat screen TVs let you enjoy your time in comfort and style. Swivel the captain's chairs around and catch up on emails at the handy work station. Prepare snacks and drinks on solid surface countertops in the galley. Store accessories in the European-style curved cabinetry. Relax on plush, easy-to-clean Ultraleather™ seating surfaces. No matter where you turn, the Interstate 24GT is ready to impress.

Décors

































Classic Canyon

Formal Black

Décors

I never thought I would love such a luxurious décor, but every time I step inside it really takes my breath away." MARK Interstate 24GT Owner




























Modern Greige

Tommy Bahama Special Edition




Exterior Colors



Black

Stately, sophisticated, and charged with confidence



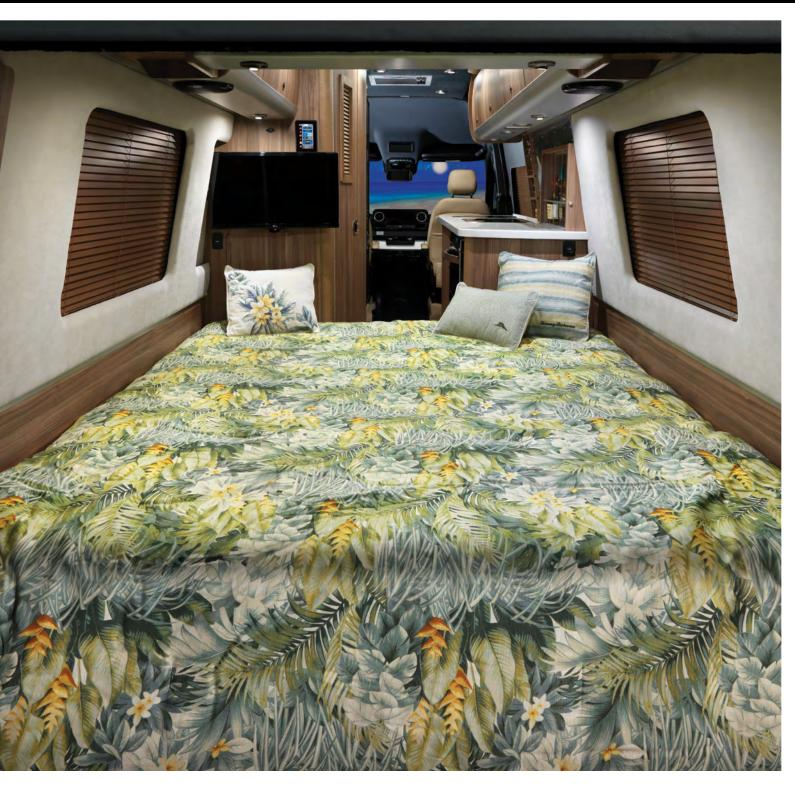
Arctic White

Modern, tasteful, and elegantly refined



Exquisite, prestigious, and gracefully distinguished







Floor Plan

In its standard configuration, the Interstate 24GT has belted seating positions for seven passengers. Front captain's chairs swivel to face a convenient work station on the street (driver's) side. A central galley features a two-burner cooktop and deep sink for preparing everything from a gourmet meal to healthy snacks while en route. Across the aisle a wet bath makes for an efficient use of space, with a showerhead that doubles as a faucet, a mirror that extends and swivels, and a totally waterproof toilet paper cover.

The rear of the Interstate 24GT is anchored by a wide seating area for up to five people around a central table. The seating area converts at the push of a button to a spacious sleeping area. Overhead lockers provide ample space to store dishware, food, bedding, and everything you need to make your journey complete. Behind the seating, rear doors swing open to reveal more storage and a clever table system that's perfect for outdoor entertaining.

Exterior Features

Built on the powerful performance of the legendary Mercedes-Benz Sprinter van chassis, the Interstate 24GT is packed with exterior features that prioritize entertaining, camping, and enjoying the outdoors. The sliding door automatically opens and a powered step extends for easy entrance. Premium Air Ride Suspension provides the smoothest ride available, while two 100 Ah deep cycle lithium batteries, roof-mounted solar panels, and enhanced power system components ensure you have the power you need for the road ahead.





400 watts of solar panels on the roof harvest the free, abundant power of the sun.



The powered awning extends and retracts at the push of a button.



The optional E1 Package upgrade combines an enhanced energy system with a convenient single-fuel-source heating and hot water system.



Air Ride Suspension handles bumps in the road, changes in elevation, and wind resistance for the smoothest ride possible.



Safety sensors positioned around the exterior of the coach give you comprehensive situational awareness.



Mercedes-Benz® performance under the hood is anchored by a 3.0L V6 turbo diesel engine.

Specifications

•	
Chassis	Mercedes-Benz® Sprinter 3500
Engine	Mercedes-Benz® 3.0L V6 Turbo Diesel
Emissions	BlueTEC SCR Technology, 50 State – EPA/CARB Standards
Horsepower	188 HP / 325 lbs torque
Transmission	7 Speed Automatic
Axle Ratio	3.92
Wheelbase	170"
MPG*	16-18 Estimated Highway
Chassis Safety System	Mercedes-Benz® Adaptive ESP® (Electronic Stability Program)
GVWR/GCWR	11,030 lbs/15,250 lbs
UBW	9,323 lbs 2WD (see vehicle sticker for optional equipment: 4WD & Leveling Jacks)
OCCC	1,708 lbs 2WD (see vehicle sticker for optional equipment: 4WD & Leveling Jacks)
Tow Package	Mercedes-Benz® Hitch, 7 Pin Trailer Plug, Brake Control Pre- wired
Tow Capacity**	Up to 5,000 lbs
Trailer Safety System	Mercedes-Benz® Trailer Stability Assist System
Overall Length	24 ft. 6 in.
Overall Height	9 ft. 8 in. 2WD/9 ft. 11 in. 4WD (inc A/C & Antenna)
Overall Width	6 ft. 7.7 in.
Interior Height/ Width	6 ft. 2.25 in. / 5 ft. 10 in.
Tank Capacities	23 gals (Fresh), 24 gals (Grey), 11 gals (Black)
LPG	14.6 gals (61.8 lbs) 80% fill
Diesel Fuel	24.5 gals
Air Conditioner	13,500 BTU
Furnace	16,000 BTU
Water Heater	60,000 BTU On-Demand Continous Flow
Heated Tanks	Fresh and Grey Tanks (12 volt)
Refrigerator & Freezer	5.0 cu. ft. Fridge/1.6 cu. ft. Drawer Freezer (12 volt)
Microwave	1.2 cu. ft. Drawer Microwave
Cooktop	2 Burner with Integrated Cover

LP Gas Detector, Smoke and CO ₂ Alarm, Fire Extinguisher and First Aid Kit
Macerator Pump System
Directional In-motion VHF/UHF
Cable TV Outlets/Hook-ups
Pre-wired for Satellite Dish
Pre-wired for Airstream Connected
Touch Screen/Touch Pad Electronic Controls with Energy Management
50 amp Multi-stage Charger, 1,000 Watt Pure Sine Inverter
2.5 kW (LPG) with Auto Start and Ultra Quiet Resonator
2 – 100 Ah Deep Cycle Lithium Batteries (LiFePO4)
30 amp/110 Volt Service
400 Watt Total (100W Chassis / 300W House)
OPT
OPT
OPT
OPT
3 Year 24/7 Coach-Net® Roadside Assistance
3 Years/36,000 Miles Airstream 3 Years/36,000 Miles Mercedes- Benz [®] 5 Years/100,000 Miles Mercedes-Benz [®] Engine

Safety

Multiple Safety Air Bags	STD
Active Brake Assist	STD
Active Lane Keeping Assist	STD
Active Blind Spot Assist	STD
Active Cruise Control Assist	STD
Active Driver Attention Assist	STD
Active Rear Cross Traffic Assist	STD
E-Call Assist	STD

Traffic Sign Assist	STD
Front & Rear Parktronic Parking Assist	STD
Wet Wiper System	STD
Rear Camera Assist	STD

Cockpit

Power Adjustable Heated Driver/Passenger Seats	STD
Tilt & Telescopic Leather Steering Wheel	STD
Advanced Multifunctional Steering Wheel	STD
Push Button Keyless Start	STD
Steering Wheel Paddle Shifters	STD
Entry Door Lighting	STD
In-Dash Wireless Cell Phone Charging	STD
Overhead Map Lights	STD
In-Dash Maintenance Monitoring System	STD
MBUX Infotainment System (Mercedes-Benz User Experience) touch screen, pinch, zoom, voice recognition, Apple Carplay®, Android® capability	STD
Rear & Side View Camera Monitor	STD
Cockpit Carpet Floor Mats	STD
Privacy Shades	STD

Exterior

Full Body Kit	STD
3M® Protective Film Rear Bumper	STD
Hidden Hitch Cover Rear Bumper	STD
Push Button Keyless Start	STD
Fog Lamps	STD
Alcoa® DuraBright Aluminum Wheels	STD
High Performance Headlights	STD
Power Heated Mirrors	STD
Power Armless Awning w/Auto Retract	STD
Power Entry Step (sliding side door)	STD
LED Lighting - patio, service box locations,	
LED LIGHTING - patio, service box locations,	STD
adjustable awning, under carriage	STD
	STD STD
adjustable awning, under carriage	
adjustable awning, under carriage Locking Service Boxes	STD
adjustable awning, under carriage Locking Service Boxes Exterior Shower with Hot & Cold Water	STD STD
adjustable awning, under carriage Locking Service Boxes Exterior Shower with Hot & Cold Water LP Accessory Hook-up (Grill)	STD STD STD
adjustable awning, under carriage Locking Service Boxes Exterior Shower with Hot & Cold Water LP Accessory Hook-up (Grill) Power Rear Screen	STD STD STD STD
adjustable awning, under carriage Locking Service Boxes Exterior Shower with Hot & Cold Water LP Accessory Hook-up (Grill) Power Rear Screen 110 V Outlet	STD STD STD STD STD
adjustable awning, under carriage Locking Service Boxes Exterior Shower with Hot & Cold Water LP Accessory Hook-up (Grill) Power Rear Screen 110 V Outlet Air Ride Suspension	STD STD STD STD STD STD

Main Cabin

Signature Aluminum Ceiling & Trim	STD
Matte Finish Laminate Cabinetry	STD
Flush-Mount & Solid Shut Cabinets	STD
Ultraleather™ Seating	STD
Vinyl w/Urethane Covering on Walls &	STD
Windows	
Power Window Shades	STD
Built-in Work Station	STD
Riveted Aluminum Porthole Door	STD
Pantry with Built-in Drawers and Shelves	STD
Marine Woven Synthetic Flooring	STD
Adjustable LED Lighting	STD
Modular Solid Surface Table (1)	STD
LED Widescreen HDTVs (2)	STD
Power Rear Sofa Converts to Lay Flat Bed	STD
Power Ottomans	STD
USB Charging Ports	STD
Fantastic Fan with Rain Sensor	STD
Rear Cabin Carpet Kit (Black)	STD

Bathroom (Wet Bath)

ShowerSTDSink with Articulated MirrorSTDRiveted Aluminum Porthole DoorSTDRetractable Clothes LineSTDTowel RackSTD	Toilet	STD
Riveted Aluminum Porthole Door STD Retractable Clothes Line STD	Shower	STD
Retractable Clothes Line STD	Sink with Articulated Mirror	STD
	Riveted Aluminum Porthole Door	STD
Towel Rack STD	Retractable Clothes Line	STD
	Towel Rack	STD

Galley

Solid-surface Countertop with Backsplash	STD
Waste Basket & Paper Towel Holder (built-in)	STD
Sink with Integrated Cover	STD
Cooktop with Integrated Cover	STD
Under Counter Lighting	STD

^{*} Actual mileage may vary due to load, driving style, and overall conditions.

^{**}Typical tow capacity will vary dependent upon build spec and intended vehicle loading with people, cargo, and fluids.

^{***}New Vehicle Limited Warranty. Individual components may vary. See Owners Manual for specific warranty coverage and information.



419 West Pike Street, P.O. Box 629 Jackson Center, OH 45334 USA 937-596-6111

www.airstream.com

AIRSTREAM + Mercedes-Benz®

Roll with the Best®

Product information, specifications, and photography in this brochure were as accurate as possible at time of printing. Photographs may contain some features that are optional on your vehicle.

Since we continually strive to improve our products, actual products may differ. Prices and specifications are subject to change without notice. All capacities are approximate and dimensions are nominal. Some features or options may be different or unavailable in other countries.

Warning – This information is intended as a guide only. Weights of individual vehicles may vary. Consult your owner's manual for complete loading, weighing, and towing instructions. Do not overload the travel trailer.

AIRSTREAM®, the Airstream travel trailer trade dress, and all related model names, slogans, logos, trade dress, and trademarks are owned or used under license by Airstream, Inc. All other trademarks are owned by their respective owners.