

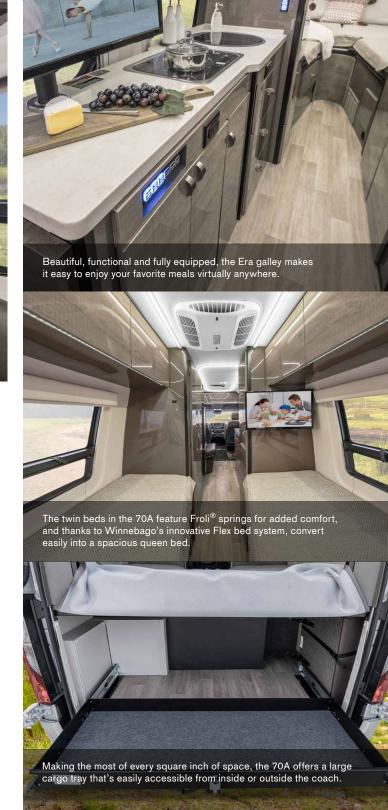


Our Original Sprinter B-Van Raises the Bar Again.

Since its launch more than a decade ago, the groundbreaking Winnebago® Era® has become synonymous with luxury travel, with exceptional comfort, stylish good looks and outstanding performance.

Now, the versatile Era brings a new round of innovation to the table, starting with its new Mercedes-Benz® Sprinter chassis. Powered by a fuel-efficient 3-liter, 6-cylinder turbo-diesel engine, the Era incorporates the latest Mercedes-Benz safety and Infotainment features. And for those who prefer the road less traveled, the 4x4 option is engineered to help you tackle off-roading with ease.

Three floorplans offer a variety of seating and sleeping options, each incorporating upscale touches like Corian® countertops, Ultraleather™ furnishings and dimmable LED lighting. The 70A seats four and sleeps up to three; the 70B seats six and sleeps two; and the 70X seats up to seven and sleeps two. Each floorplan includes a fully-equipped galley, wet bath, and well-configured storage options.







Featuring a movable pedestal table and swivel cab seats for additional seating options, the Era lounge is perfect for relaxing, socializing, or working. Multiple tinted windows offer expansive views; MCD blackout roller shades provide complete privacy when you want it. Set the lighting with the multiplex lighted wall switches or via the Precision Plex app for Android or iOS. When the weather turns, the reliable Truma Combi® Eco Plus heating lets you flex between gas and electric modes, and the new Coleman® Mach® 10 NDQ A/C system stays ultra-quiet while directional vents send cool air throughout the coach.













The Era's elegant galley features
Corian countertops, a two- or
three-burner cooktop with glass
cover, microwave or microwaveconvection oven, stainless sink,
compressor-driven refrigerator, and
even a cold-water purification system
— everything you need to prepare
delicious meals whenever you want.















The three Era floorplans provide a range of sleeping options. The 70A features twin beds with our Flex Bed system and deluxe Froli® springs; the beds flip up to provide access to the slide-out cargo tray. The 70A also includes a convertible sofa/bed up front for an overnight guest. Both the 70B and 70X incorporate a large powered rear sofa/bed, and all bedrooms feature an LED TV so you can settle in for a movie night from the comfort of your bed. The convenient wet bath includes a flexible showerhead, shower curtain, stainless steel sink, removable clothing rod and powered roof vent.

















The Era's attractive and sleek exterior is exceptionally functional in camp. Side and rear screen doors let breezes in while keeping bugs out, and the armless patio awning features automatic retraction in windy conditions (or use the Bluetooth® control to operate it remotely). LED porch light and awning lights illuminate your campsite, while the exterior speaker system lets you enjoy your favorite tunes while relaxing outside.













The Era's fully adjustable cab seats let you hit the road in comfort. Once underway, take advantage of the advanced Mercedes-Benz safety features, including blind spot monitoring, collision avoidance system, active brake assist, crosswind assist, and headlight assist. The 10" MBUX® touchscreen multimedia infotainment center features navigation, interactive voice interface, Wi-Fi hotspot, and rear color camera monitoring system.







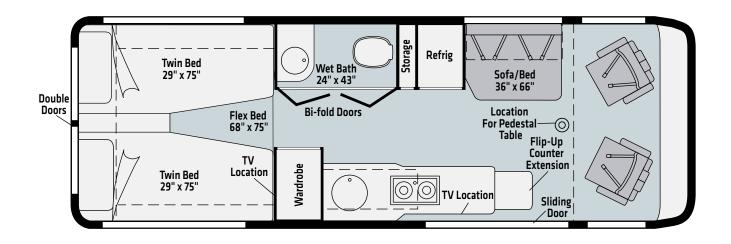








70A



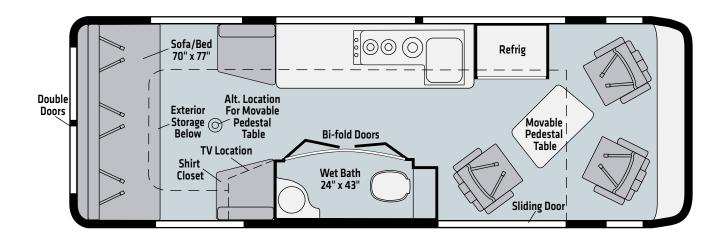








70B





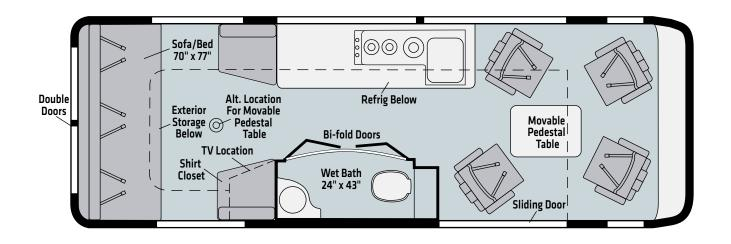
Vinyl







70X



















Fusion





Ultraleather Wall Board







Bed Cover Countertop Vinyl Flooring

Wood



Smoke with High Gloss Dark Canvas


Winnebago® reserves the right to change décor materials and specifications without notice or obligation.







Quantum





Ultraleather Wall Board







Bed Cover Countertop Vinyl Flooring

Wood



Onyx

Winnebago® reserves the right to change décor materials and specifications without notice or obligation.





Specifications



WEIGHTS & MEASURES	70A	70B	70X
Length	24'3"	24'3"	24'3"
Exterior Height ¹	9'8" ^A /9'10" ^B	9'8"4/9'10"8	9'8"4/9'10"8
Exterior Width	6'4.25"	6'4.25"	6'4.25"
Awning Length	16'	16'	16'
Interior Height	6'3"	6'3"	6'3"
Interior Width	5'9.75"	5'9.75"	5'9.75"
Freshwater Tank Capacity ² (gal.)	25	25	25
Water Heater Capacity (gal.)	2.6	2.6	2.6
Holding Tank Capacity - Black/Gray ² (gal.)	8/26	9/19	9/19
LP Capacity ³ (lbs.)	67.68	67.68	67.68
Fuel Capacity (gal.)	24.5	24.5	24.5
GCWR ⁴ (lbs.)	15,250	15,250	15,250
GVWR (lbs.)	11,030	11,030	11,030
GAWR - Front (lbs.)	4,410	4,410	4,410
GAWR - Rear (lbs.)	7,720	7,720	7,720
Wheelbase	170"	170"	170"
* Ovids Decovery Trime CombitM water/seed bester system runs on LD and/or 110 volt electric			

^{*} Quick Recovery Truma Combi™ water/coach heater system runs on LP and/or 110-volt electric (includes 2-850-watt heating elements)

Mercedes-Benz® Sprinter Chassis

3.0L 6-cylinder, 188-hp, turbodiesel engine, 76-Tronic automatic transmission, 220-amp. alternator

4-wheel ABS brakes

Stylized aluminum wheels

Trailer hitch⁴ 5,000-lb. drawbar/500-lb. maximum vertical tongue

7-pin wiring connector Soare tire

OPTIONAL EQUIPMENT On-demand 4WD w/Hi/Lo Range

Cab Conveniences

MBUX® touchscreen multimedia infotainment center w/navigation, Wi-Fi hotspot, intelligent voice control and rear camera

Ultraleather® cab seats armrests, adjustable lumbar support, adjustable headrest, and slide/swivel/recline

3-point seat belts

Dual airbags

Power steering w/tilt and telescoping wheel

Power mirrors w/defrost and turn signal

Power door locks w/remote

Power windows

12-volt powerpoints

Sunvisors

Folding privacy screens for front

cab door windows

Appliqué package

Keyless entry w/remote

Blind spot monitoring

Collision avoidance system

Active brake assist

Traffic sign assist Crosswind assist

Interior

24" HDTV (70A swivels for outdoor viewing)

OmniGo™ omni-directional, amplified HDTV antenna

Continuous tracklighting w/dimmer switch

MCD® blackout roller shades

Soft vinyl ceiling

Tinted coach windows

Removable companion seats w/swivel and slide (70B, 70X)

Removable pedestal table

Sofa/bed (70A)

Touch screen systems monitor panel

Multiplex lighted wall switches w/master light switch and control via Precision Plex app for Android/iOS

Mirror

USB charging points

Deluxe powered ventilator fan w/rain cover

OPTIONAL EQUIPMENT

Front cab air mattress 30" x 65" w/support base, cordless pump, repair kit and storage bag

Galley

Flip-up countertop extension (70A)

Corian® solid-surface countertop

Decorative backsplash (70B)

Microwave oven w/touch control (70A)

Microwave convection oven w/touch control (70B, 70X)

2-burner range top w/glass cover (70A)

3-burner range w/glass top and stainless steel sink (70B, 70X)

5.5 cu. ft. (12V) 2-door compressor-driven refrigerator/freezer (70A)

6.0 cu. ft. (12V) 2-door compressor-driven

refrigerator/freezer (70B)
4.3 cu. ft. (12V) single door compressor-

driven refrigerator/freezer (70X)

Stainless steel sink w/folding faucet and glass cover (70A)

Bamboo sink cover and cutting board (70B, 70X)

Cold water purification system

Bath

Wet bath 24" x 43"

Flexible showerhead

Shower curtain

Toilet w/foot pedal and sprayer

Tissue holder

Stainless steel sink

Powered roof vent

Removable clothing rod

Shower mat

Bedroom

Twin beds w/Flex Bed System (70A)

24" HDTV w/remote (70A)

Wardrobe (70A)

Powered sofa/bed (70B, 70X)

Deluxe sleep system (70A)

Exterior

Sliding entrance door

Side screen door

Rear screen door

Powered patio awning w/LED lighting

Slideout compartment tray (access from rear door) (70A)

Porch light w/interior switch

Running boards, rocker trim w/mud guard

Rear mud guards

Exterior speaker system

OPTIONAL EQUIPMENT

Luggage rack

Ladder

Heating & Cooling System

Coleman®-Mach® 10 NDQ air conditioner interior shroud w/directional vents

Truma Combi® Eco Plus Heating System w/(2) 850-watt electric heating elements



^A Standard Chassis ^B Optional 4WD Chassis

ERA Specifications

Electrical System

AC/DC load center/converter 2-deep cycle Group 31 batteries (AGM maintenance free)

Coach battery disconnect system 200-watt solar panel/battery charger 45-amp. converter/charger 30-amp. power cord Exterior TV jack Exterior AC/DC receptacles 2,500-watt Cummins Onan® MicroQuiet™ LP generator 1,000-watt Pure Sine Wave inverter

Plumbing System

Exterior Service Center city water hookup/ tank diverter valve, drainage valves, sewer hose (w/shut-off 70B, 70X) valve and exterior wash station w/pump switch

 $\begin{tabular}{ll} True Level $^{\tt M}$ holding tank monitoring \\ system \end{tabular}$

Winterization Package water heater bypass valve and siphon tube

On-demand water pump 12-volt macerator sewage pump (70B, 70X)

Permanent-mount LP tank w/gauge LPG accessory connection Holding tank flushing system

Safety

Child seat tether anchors (70B, 70X)
LP, smoke, and carbon monoxide
detectors
Fire extinguisher
Ground fault interrupter
Daytime running lamps

Warranty⁵

12-month/24,000-mile basic warranty

FOOTNOTES

- The height of each model is measured to the top of the tallest standard feature and is based on the curb weight of a typically equipped unit. The actual height of your vehicle may vary by several inches depending on chassis or equipment variations. Please contact your dealer for further information.
- Capacities are based on measurements prior to tank installation. Slight capacity variations can result due to installation applications.
- Capacities shown are tank manufacturer's listed water capacity (W.C.). Actual filled LP capacity is 80% of listing due to overfilling prevention device on tank.
- 4. Actual towing capacity is dependent on your particular loading and towing circumstances which includes the GVWR, GAWR, and GCWR, as well as adequate trailer brakes. Please refer to the Operator's Manual of your vehicle for further towing information.
- 5. See separate chassis warranty.
- 6. See your dealer for complete warranty information.

NA Not Available

Not all items available in combination. See dealer for details.

Because features, specifications, equipment, and options may vary from those highlighted in this brochure, the buyer is responsible for confirming with the dealer the features, specifications, equipment, and options included on their specific vehicle. In addition, Winnebago's program of continuous product improvement may result in changes to vehicle specifications, equipment, model availability, and price without notice.



