# PHAETON

2026

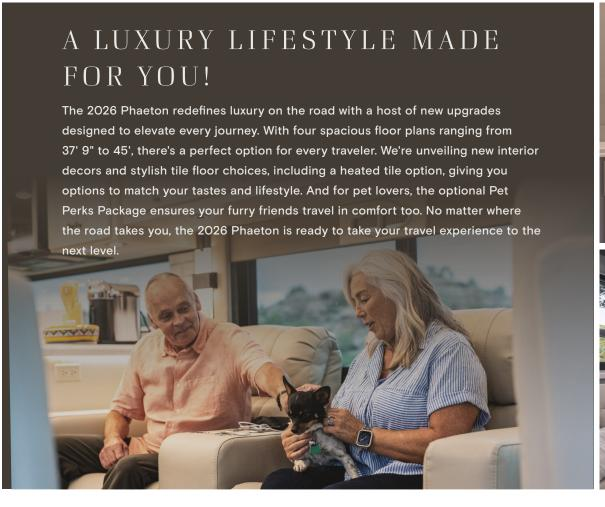


- Freightliner Custom Chassis Change to Koni Shocks
- Freightliner Custom Chassis with BrakeSync (Air Force One)
- · Pet Perks Package:
  - Pet Leash Holder at Entry Door
  - Pull Out Pet Dish Holder
- Exterior LP Hook Up <sup>1</sup>
- Swivel Mount for Exterior TV
- Galley Faucet
- Tile Floor Design and Options

- Wallboard
- New Interior Decor Packages
  - Gelato
  - Titanium
  - Mesa
- Furniture Coverings
- Spyder Controls Option Added for Bed Lift
- Plumbing Fixtures, Towel Bars, and Cabinet Hardware Through out in a Matte Black Finish
- Screens Added to Cockpit Windows

- Hidden Toilet Paper Dispenser
- Notification Added to Spyder Main Touch Panel to Indicate When the A/C Override is Enabled
- Prep for Satellite Internet Standard
- · Black Wheel Option
  - Outlet in Booth Dinette and U Shaped Booth Dinette
- Midnight Exterior Color in Generation 2 Paint Scheme

<sup>1</sup> Exterior LP Hook Up is not available on coaches equipped with Aqua Hot.







## **Premium Paint System**

The eight-step, full-body paint system features premium grade paints sealed with four layers of clear coat with ultraviolet protection. An additional layer of high-performance film protects the front of the coach and select areas.

Our Generation 11, Generation 12, and Midnight Blue Edition premium paint schemes now give you 11 different ways to make your 2026 Phaeton your very own. To learn more, visit tiffinmotorhomes.com.





# **Premium Paint System**

**G11** WHITE MAHOGANY













G2 MIDNIGHT BLUE EDITION

### Floor Plans and Specifications

| FLC<br>PL | OOR<br>.AN | Overall Length<br>(approx.) 1 | Wheel Base <sup>2</sup> | Overall Width <sup>1</sup> | Overall Height <sup>3</sup> | Minimum<br>Garage Height | Interior Height | Interior Width | Square<br>Footage<br>(approx.) <sup>4</sup> | Basement<br>Storage (cubic<br>feet, approx.) <sup>5</sup> | GAWR-Front<br>(pounds) | GAWR-Tag<br>Axle (pounds) | GAWR-Rear<br>(pounds) | GVWR<br>(pounds) | Maximum<br>Trailer Weight<br>(pounds) <sup>5</sup> | Hitch Rating<br>(pounds) | GCWR<br>(pounds) |
|-----------|------------|-------------------------------|-------------------------|----------------------------|-----------------------------|--------------------------|-----------------|----------------|---|---|------------------------|---------------------------|-----------------------|------------------|--|--------------------------|------------------|
| 35        | СН         | 37' 9"                        | 222"                    | 101"                       | 13' 3"                      | 14'                      | 83"             | 96"            | 375   | 131   | 16,000                 | -                         | 24,000                | 40,000           | 10,000   | 10,000                   | 50,000           |
| 37        | ВН         | 38' 2"                        | 234"                    | 101"                       | 13' 3"                      | 14'                      | 83"             | 96"            | 375   | 162   | 16,000                 | -                         | 24,000                | 40,000           | 10,000   | 10,000                   | 50,000           |
| 40        | ) IH       | 41' 4"                        | 266"                    | 101"                       | 13' 3"                      | 14'                      | 83"             | 96"            | 405   | 232   | 16,000                 | -                         | 24,000                | 40,000           | 10,000   | 10,000                   | 50,000           |
| 44        | ОН         | 45'                           | 310"                    | 101"                       | 13' 3"                      | 14'                      | 83"             | 96"            | 440   | 232   | 16,000                 | 10,000                    | 20,000                | 46,000           | 10,000   | 10,000                   | 56,000           |

- The approximated coach width and length does not include side-view mirrors and rear ladders.
- <sup>2</sup> On tag axle coaches, measurement is taken from the center of the steer axle to the centerline between the drive and tag axle.
- <sup>3</sup> 37 BH's overall height increased from 12' 7" to 13' 3" due to new XSH Chassis.
- 4 Square footage was calculated with the slide-outs fully extended.
- <sup>5</sup> Maximum trailer weight is dependent on the loading and towing variables which include the

GVWR. GAWR, and GCWR, as well as

44 OH

adequate trailer brakes

40 IH

35 CH 37 BH OPT. TV OPT. DROP-DOWN FRONT BUNK 32" X 76" OPT. AIR COIL SOFA BED W/ LIFT TV SIDE TABLE SOFA BED OPT. AIR COIL SOFA W/ LIFT TV AIR COIL SOFA BED OPT RECLINER OPT. THEATER \_\_\_\_\_\_ DE SOFA BED W/ LIFT TV DINETT DE SOFA BED DE SOFA BED W/ LIFT TV OPT. THEATER & OPT OPT. DINETTE BAR OPT. THEATER SEATING ОНС OPT. DRAWER-TYPE онс OPT. U-SHAPED DINETTE COUNTERTOP DISHWASHER R OPT. FIREPLACE CONVECTION OPT. DRAWER TYPE CONVECTION CONVECTION OPT. DINETTE WITH CHAIRS OPT. DRAWER-TYPE энс OVERHEAD PULL-OUT SPICE RACK - EXTERIOR RESIDENTIAL OPT. U-SHAPED DINETTE STACK OF DRAWERS REFRIGERATOR STACK OF DRAWERS OPT. DINETTE WITH CHAIRS RESIDENTIAL FRIDGE NIGHTSTAND RESIDENTIAL FRIDGE EXTERIOR TV RESIDENTIAL \_\_ EXTERIOR LAUNDRY HAMPER STACK OF -LAV-NIGHTSTAND OPT. DINETTE WITH CHAIRS 72" X 80" KING BED OPT. 60" X 80" QUEEN BED NIGHTSTAND OPT. OUTDOOR GRILL LAUNDRY , STACKED LAUNDRY ОНС DRAWERS OPT FGRESS OPT. OUTDOOR NIGHTSTAND OPT. 60" X 80" OUEEN BED STACKED DRAWERS WARDROBE STACKED DRAWERS LAV NIGHTSTAND OPT. EGRESS REAR EXIT OPT. EGRESS TRI-VIEW MIRRO NIGHTSTAND NIGHTSTAND SHOWER (31.75" X 40" TRI-VIEW MIRROR TRI-VIEW OPT. STACKED LOAD CLOSET CENTER OPT. WASHER, DRYER DRYER CABINET W. LAV LOAD OPT WASHER/ DRYER онс BELOW CLOSET CABINETS

If optional furniture combinations are selected, window locations may vary from diagram shown. All options may not be available in every model. Because of progressive improvements and specifications, standard and optional equipment are subject to change without notice or obligation. For a complete and up-to-date list of available options and specifications, visit tiffinmotorhomes.com.


### Interior Décor

WHITE LINEN

Make your experience on the road all your own. Express yourself by choosing interior appointments such as cabinet finishes, flooring, and décor packages for every part of your motorhome. In the 2026 Phaeton, you'll be able to travel in style no matter where you go.



# CABINETS BLACK TRUFFLE SAND



**PLATINUM** 



NEW



(Recommended with Titanium and Gelato Interior Decor)




TRACE CREME Matte Porcelain Tile


NEW

(Recommended with Mesa Interior Decor)

# Interior Décor Packages







1

YEAR OR 12,000 MILES LIMITED WARRANTY

3

YEAR DELAMINATION LIMITED WARRANTY WITH NO MILEAGE LIMITATION 5

YEAR CONSTRUCTION LIMITED WARRANTY WITH NO MILEAGE LIMITATION 1

YEAR COACH ROADSIDE SERVICE



ONGOING CUSTOMER SUPPORT

FOR SALES CALL 256-356-8661 AND PARTS & SERVICE CALL 256-356-0261 OR VISIT TIFFINMOTORHOMES.COM

105 2ND ST NW RED BAY, AL 35582 **f** 



MOTORHOMES

All trademarks and logos are owned or used under license by Tiffin Motor Homes, Inc. and include, but are not limited to: TIFFIN®, MANY ADVENTURES. ONE DREAM™, ALLEGRO BREEZE®, ALLEGRO RED®, PHAETON®, ALLEGRO BUS®, ZEPHYR®, WAYFARER®, ROUGHING IT SMOOTHLY®, OPEN ROAD®, BYWAY™, and associated logos and emblems. Unauthorized use of any trademark of Tiffin Motor Homes, Inc. is strictly prohibited.

© Copyright 2024 Tiffin Motor Homes, Inc.